



The Eaton Collection

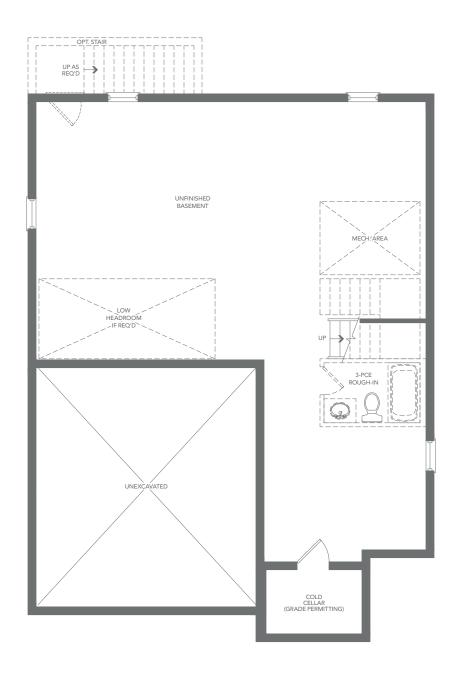
Eaton 1

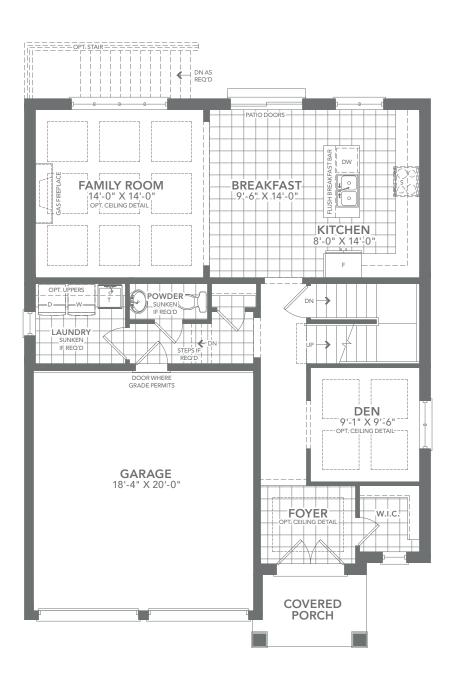
A 2,354 SQ.FT. B 2,355 SQ.FT. C 2,351 SQ.FT.
Includes 2 SQ.FT. Open Area
4 Bedroom

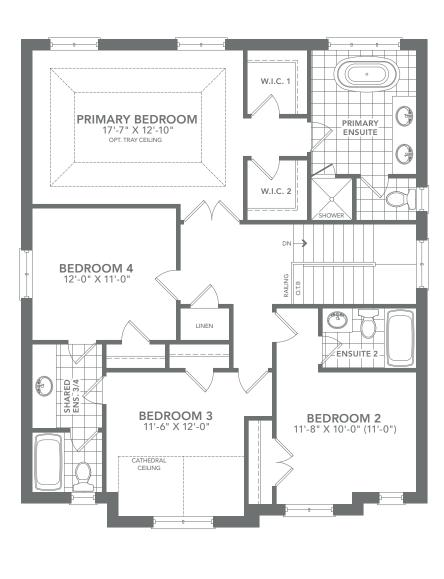


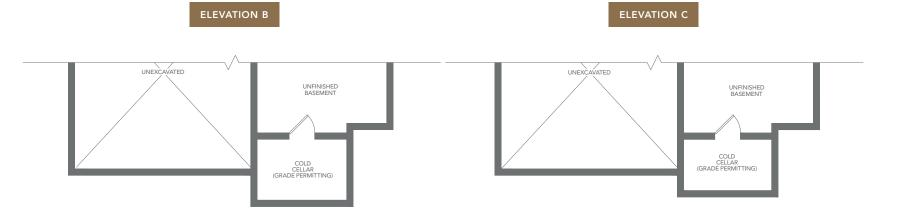
A 2,354 SQ.FT. **B** 2,355 SQ.FT. **C** 2,351 SQ.FT.

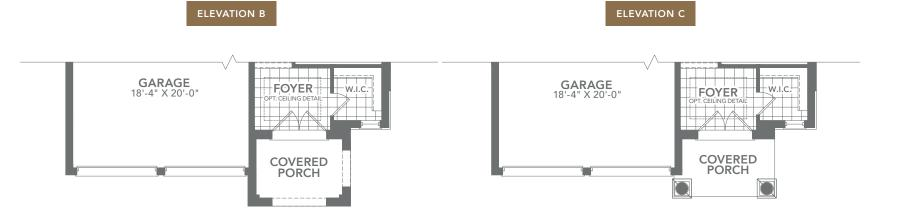
Includes 2 SQ.FT. Open Area

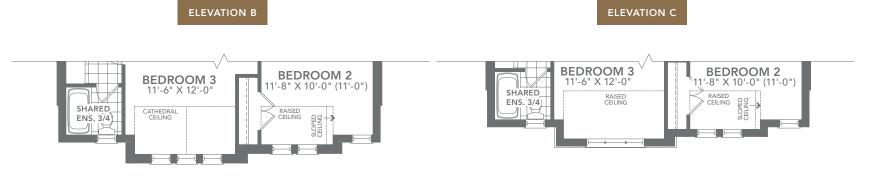
















The Eaton Collection

Eaton 2

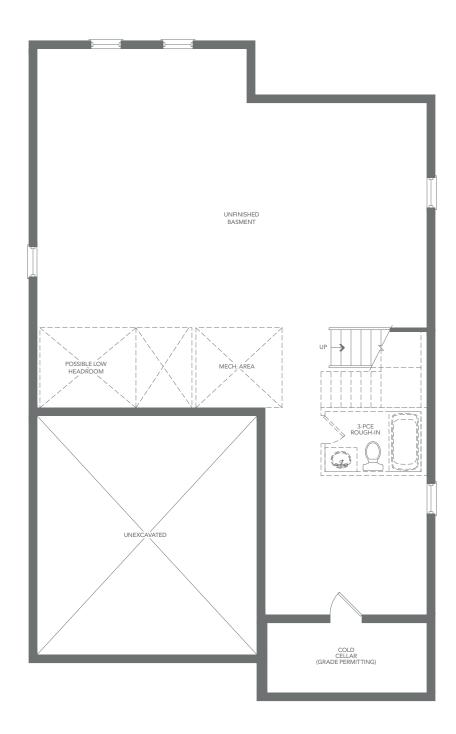
A 2,739 SQ.FT. B 2,743 SQ.FT. C 2,747 SQ.FT.
Includes 2 SQ.FT. Open Area
4 Bedroom

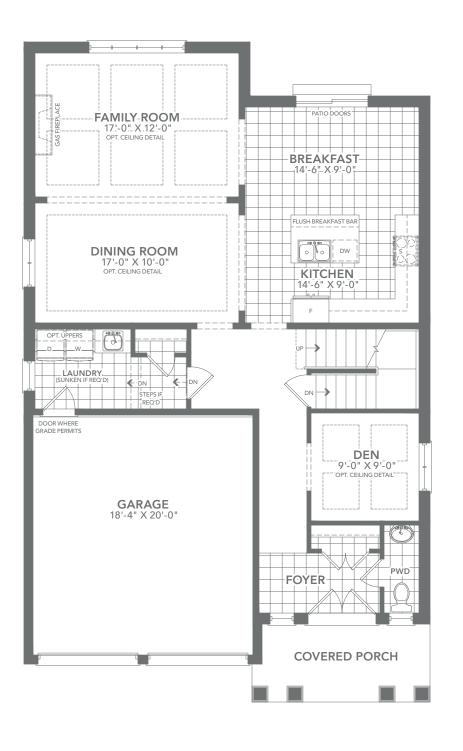


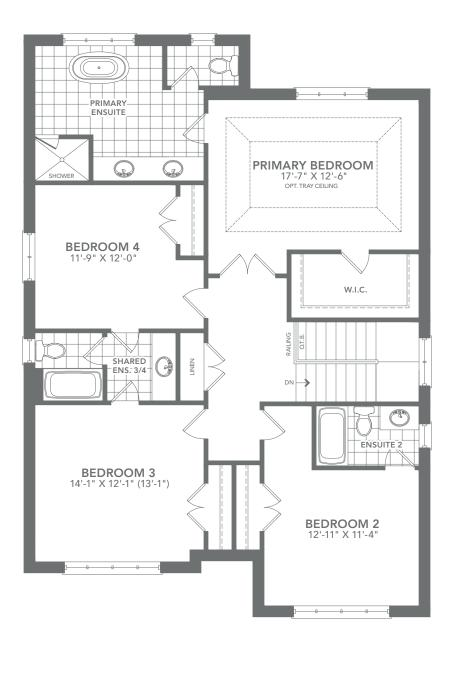
ELEVATION A | MAIN FLOOR

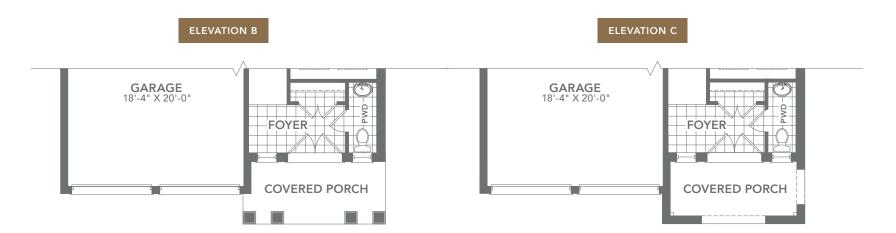
A 2,739 SQ.FT. **B** 2,743 SQ.FT. **C** 2,747 SQ.FT.

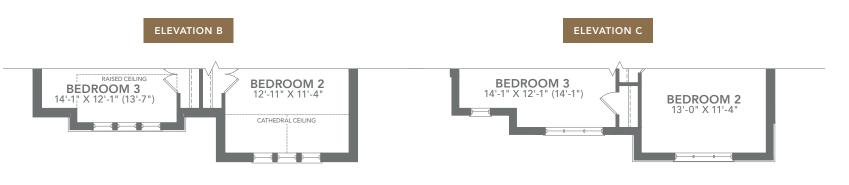
Includes 2 SQ.FT. Open Area















The Eaton Collection

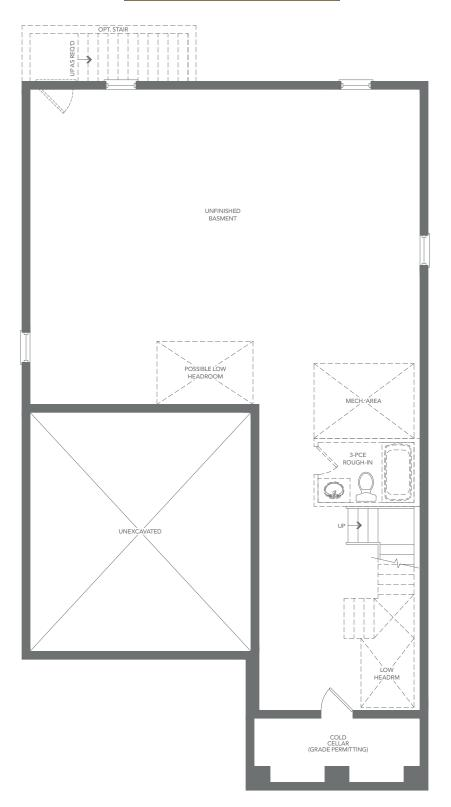
Eaton 3

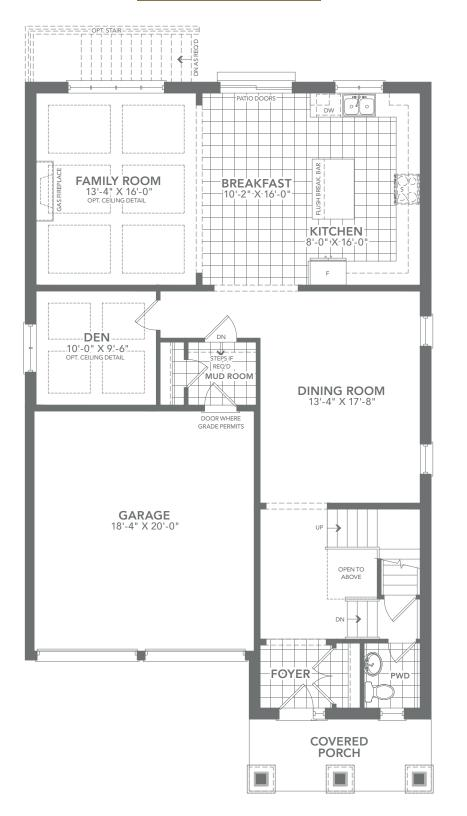
A 2,953 SQ.FT. B 2,978 SQ.FT. C 2,959 SQ.FT.
Includes 17 SQ.FT. Open Area
4 Bedroom



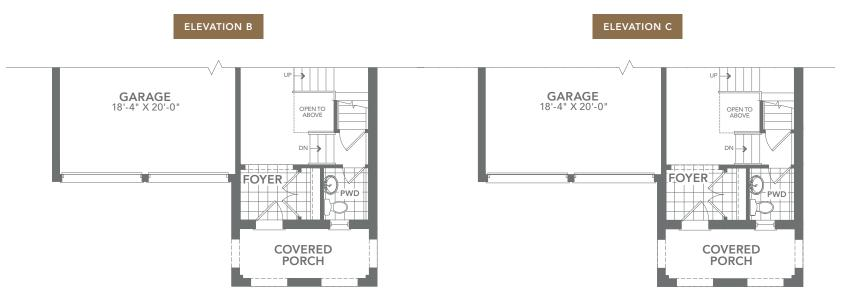
ELEVATION A | MAIN FLOOR

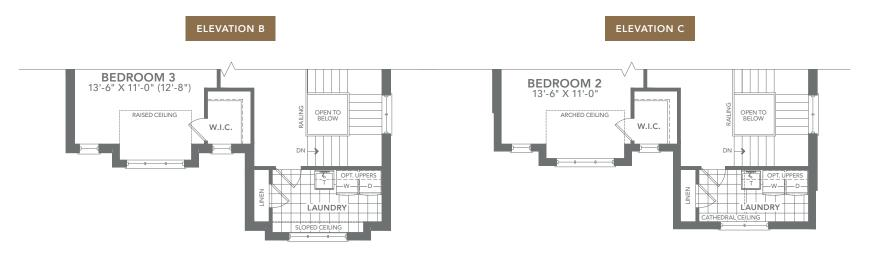
A 2,953 SQ.FT. **B** 2,978 SQ.FT. **C** 2,959 SQ.FT. Includes 17 SQ.FT. Open Area















The Eaton Collection

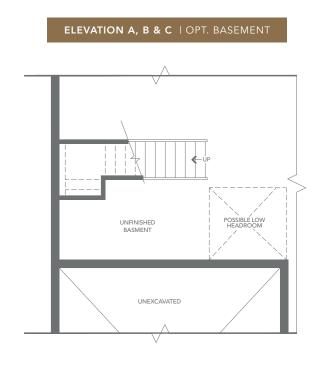
Eaton 4

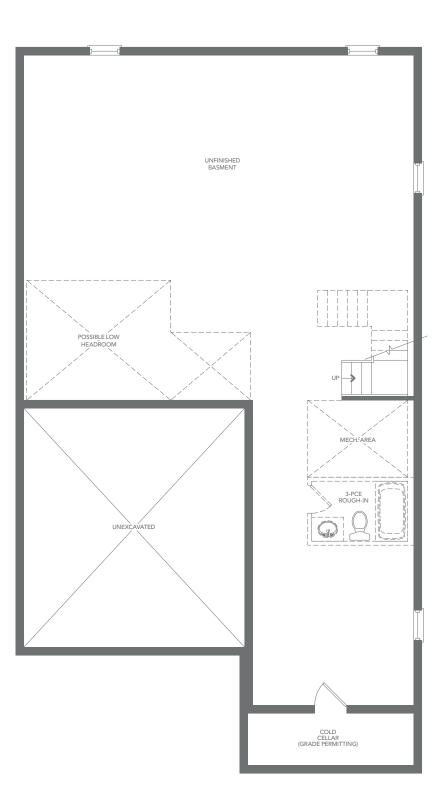
A 3,147 SQ.FT. B 3,152 SQ.FT. C 3,128 SQ.FT.
Includes 20 SQ.FT. Open Area
4 Bedroom

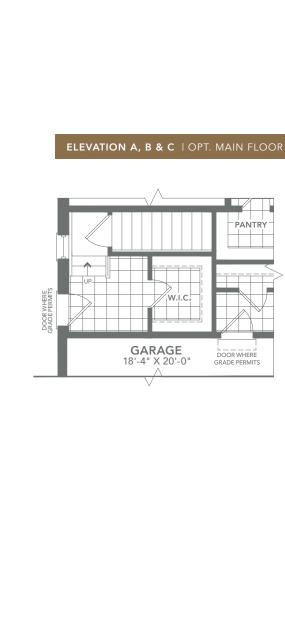


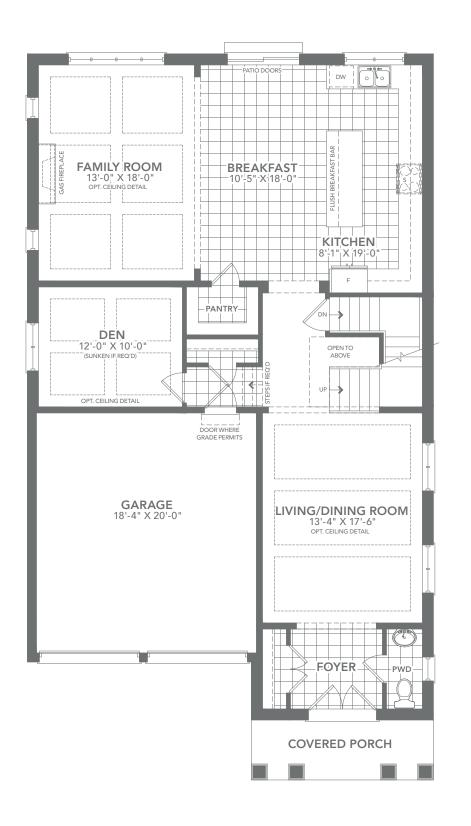
ELEVATION A | MAIN FLOOR

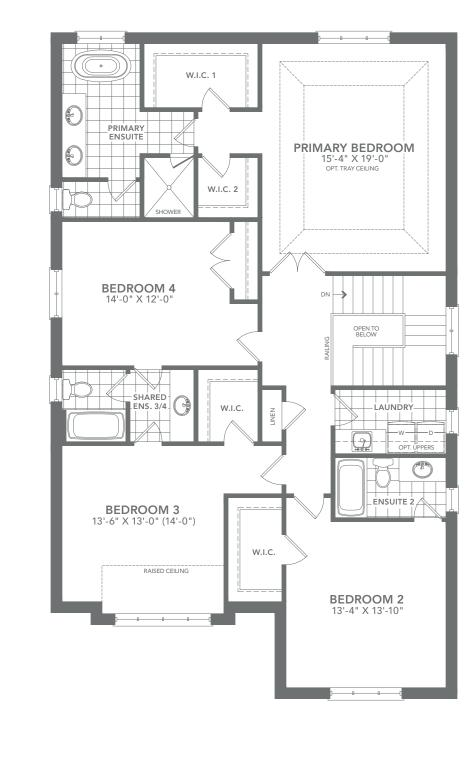
A 3,147 SQ.FT. **B** 3,152 SQ.FT. **C** 3,128 SQ.FT. Includes 20 SQ.FT. Open Area

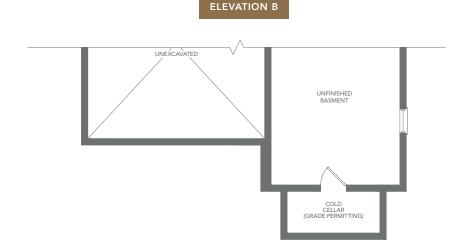


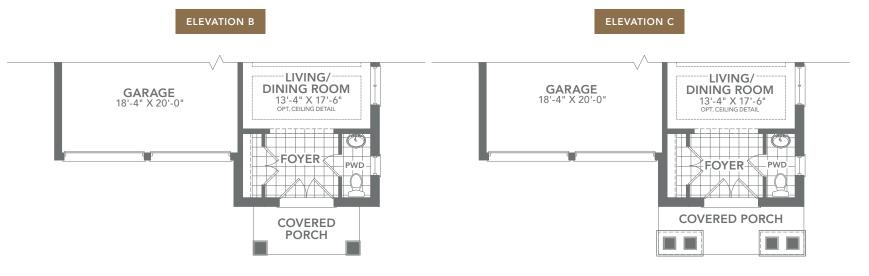


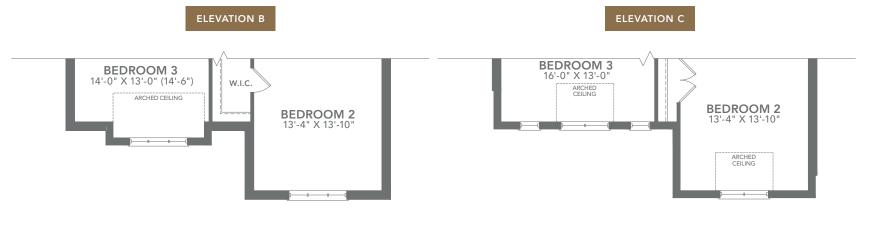

















The Eaton Collection

Eaton 5

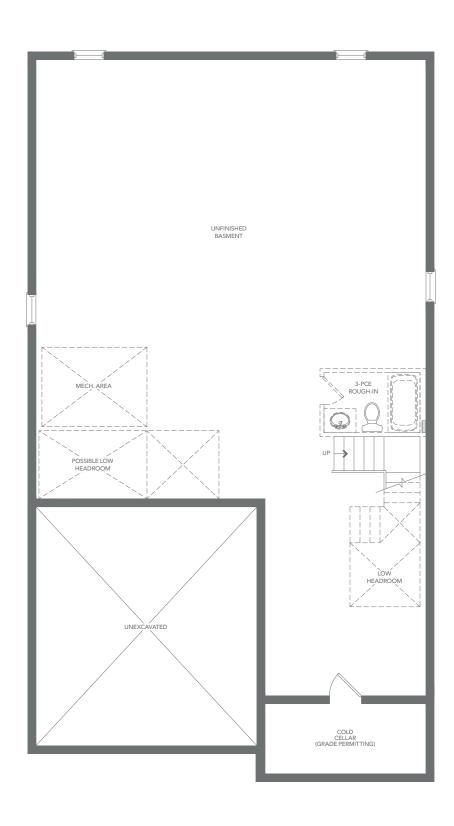
A 3,324 SQ.FT. B 3,333 SQ.FT. C 3,333 SQ.FT.
Includes 12 SQ.FT. Open Area
4 Bedroom

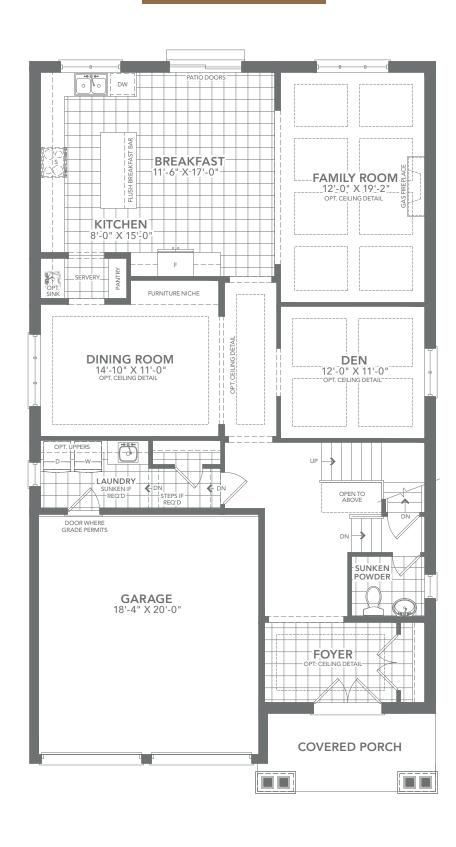


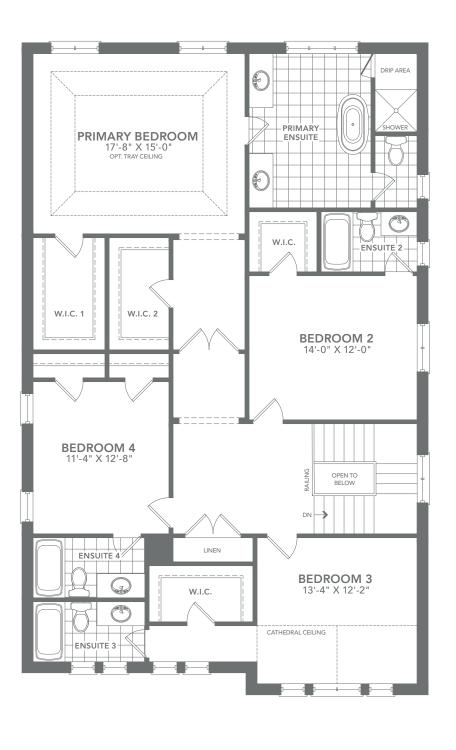
A 3,324 SQ.FT. **B** 3,333 SQ.FT. **C** 3,333 SQ.FT.

Includes 12 SQ.FT. Open Area

4 BEDROOM



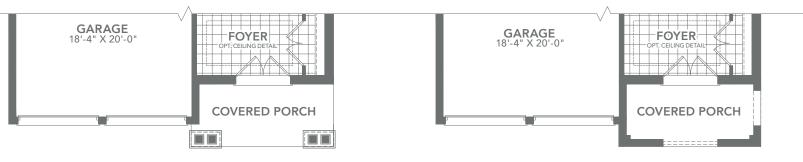


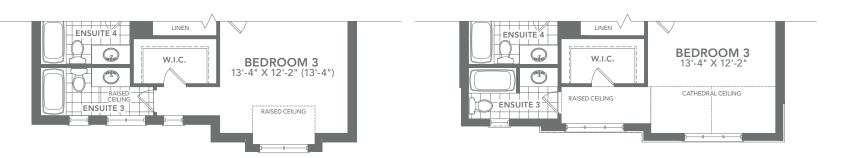



ELEVATION C

ELEVATION C

ELEVATION B









The Eaton Collection

Eaton 6

A 3,496 SQ.FT. B 3,509 SQ.FT. C 3,506 SQ.FT.
Includes 104 SQ.FT. Open Area
4 Bedroom



Eaton 6 ELEVATION A | MAIN FLOOR ELEVATION A | SECOND FLOOF **ELEVATION A** | OPT. SECOND FLOOR T T T T T T OPT. STAIR DN AS REQ'D **A** 3,496 SQ.FT. **B** 3,509 SQ.FT. **C** 3,506 SQ.FT. Includes 104 SQ.FT. Open Area 4 BEDROOM PRIMARY BEDROOM 19'-8" X 12'-11" OPT. TRAY CEILING PRIMARY BEDROOM 19'-8" X 13'-0" OPT. TRAY CEILING FAMILY ROOM BREAKFAST \bigcirc OPT.STAIR SO KITCHEN+ __8'-6"_X-17-'-0"__ W.I.C. W.I.C. 2 W.I.C. 2 BEDROOM 2 12'-0" X 10'-0" LIVING ROOM 13'-0" X 11'-0" OPT. CEILING DETAIL DINING ROOM 14'-0" X 11'-0" CEILING DETAIL BEDROOM 4 13'-0" X 13'-0" BEDROOM 5 13'-0" X 12'-5" **DEN** 9'-0" X 10'-0" **BEDROOM 2** 12'-0" X 14'-0" (17'-4") ENS.+4/5 BEDROOM 3 12'-0" X 10'-0" BEDROOM 4 10'-0" X 13'-0" BEDROOM 3 15'-4" X 12'-6" **GARAGE** 18'-4" X 20'-0" DN FOYER ELEVATION A, B, C BASEMENT COVERED PORCH ELEVATION B ELEVATION B

RALING

ARCHED CELING

UNEN

OPEN TO
SELOW

SLOPED SLOPED

CATHEDRAL

CELING

ELEVATION C

GARAGE

18'-4" X 20'-0"

FOYER—

COVERED PORCH


GARAGE

18'-4" X 20'-0"

FOYER

COVERED PORCH





The Eaton Collection

Eaton 7

A 3,740 SQ.FT. B 3,745 SQ.FT. C 3,745 SQ.FT.
Includes 12 SQ.FT. Open Area
4 Bedroom



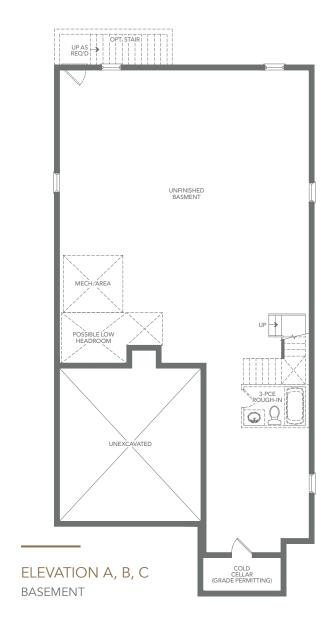
Eaton 7

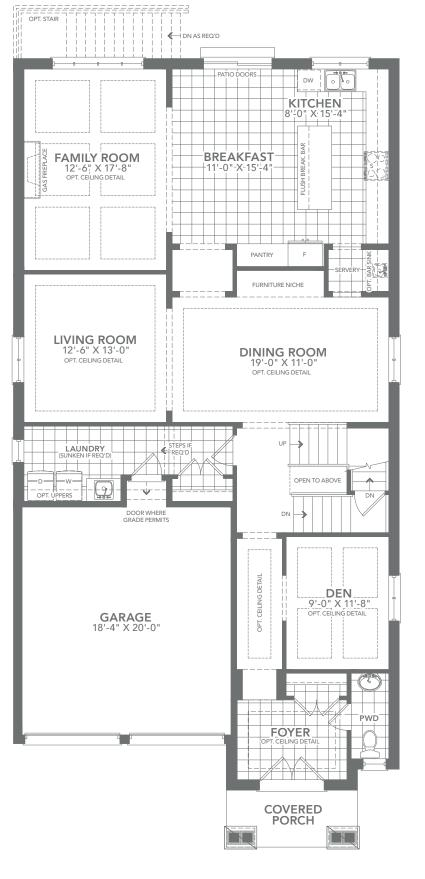
ELEVATION A | MAIN FLOOR

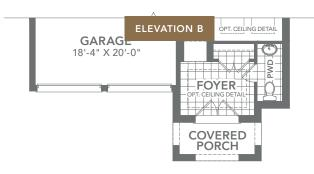
ELEVATION A | OPT. SECOND FLOOR

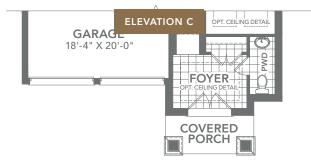
A 3,740 SQ.FT. **B** 3,745 SQ.FT. **C** 3,745 SQ.FT. Includes 12 SQ.FT. Open Area

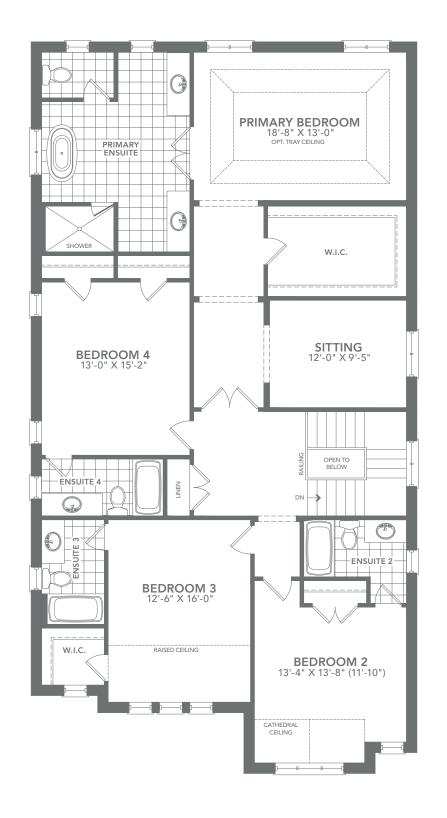
4 BEDROOM











FI EVATION B

BEDROOM 2

13'-4" X 13'-8" (11'-10")

BEDROOM 3

RAISED CEILING




ELEVATION





ELEVATION B ELEVATION C







The Eaton Collection

Eaton 8

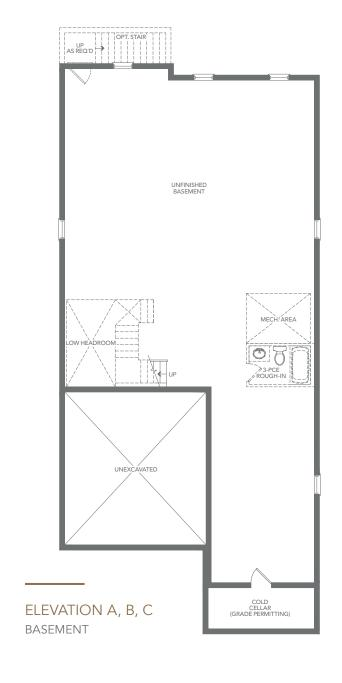
A 3,960 SQ.FT. B 3,973 SQ.FT. C 3,959 SQ.FT.
Includes 20 SQ.FT. Open Area
4 Bedroom



ELEVATION A | SECOND FLOOR

A 3,960 SQ.FT. **B** 3,973 SQ.FT. **C** 3,959 SQ.FT. Includes 20 SQ.FT. Open Area

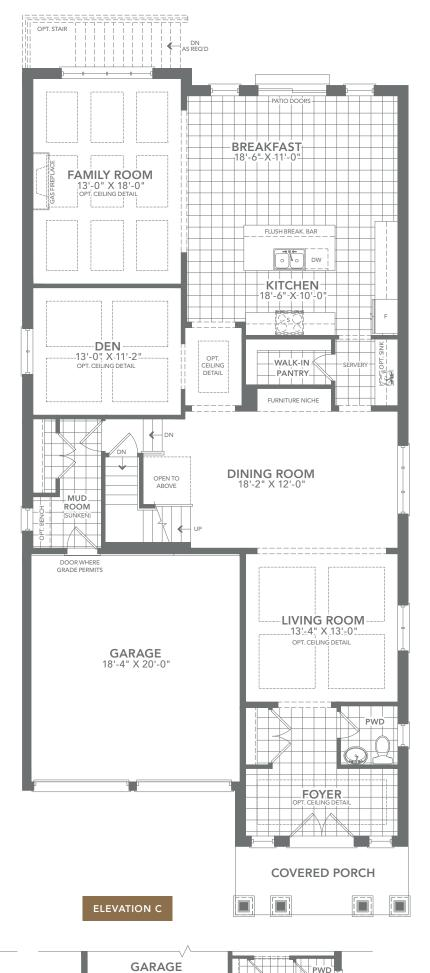
4 BEDROOM



ELEVATION B

GARAGE

18'-4" X 20'-0"



18'-4" X 20'-0"

FOYER

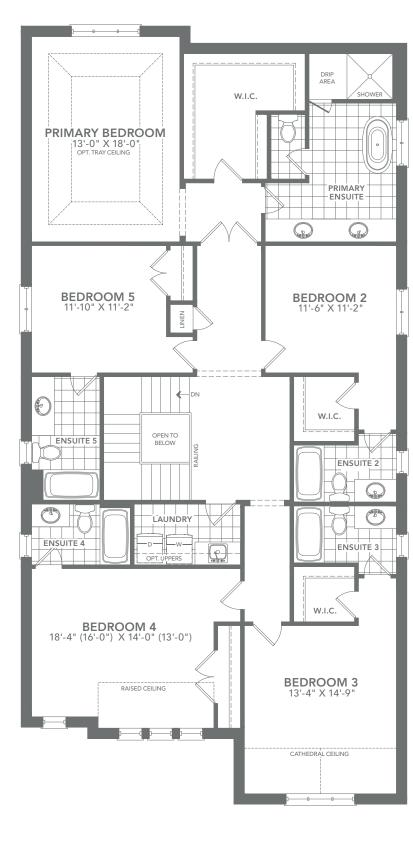
COVERED PORCH_



ELEVATION C

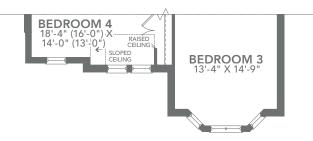


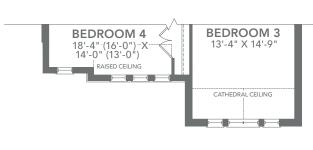
ELEVATION B



ELEVATION B

ELEVATION C





FOYER

COVERED PORCH_